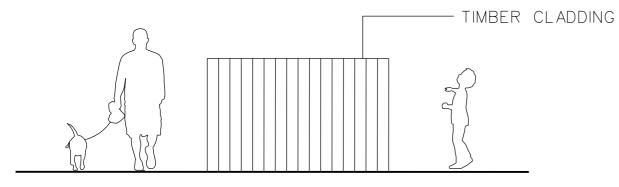
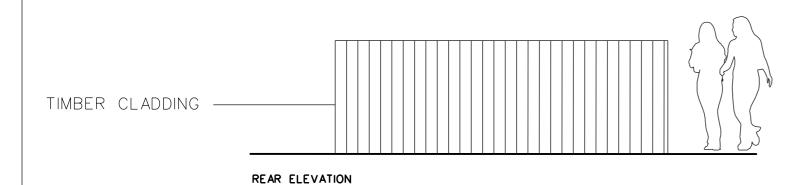
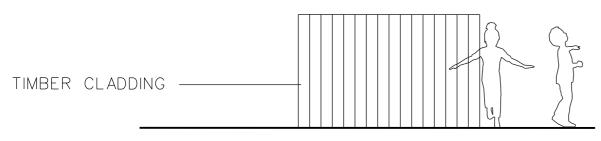


FRONT ELEVATION

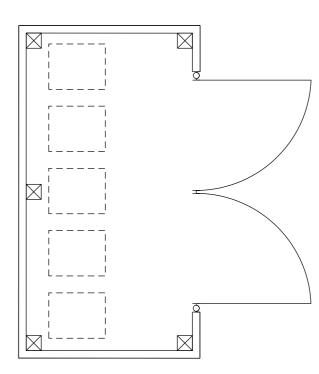


SIDE ELEVATION





SIDE ELEVATION



PLAN

## FITZARCHITECTS

THE PLACE - ATHENAEUM STREET SUNDERLAND

T +44 (0)191 563 7025 F +44 (0)191 510 1746 WWW.FITZARCHITECTS.CO.UK

OFFICE@FITZARCHITECTS.CO.UK

STELLA PROPERTY INVESTMENTS

PROJECT 5 NEW DWELLINGS AT CHURCH LANE, WHITBURN

STAGE

PLANNING

COMMUNAL REFUSE STORE DETAILS

PROJECT NUMBER	SCALES
1266	1:50 <b>@</b> A3
DRAWING NUMBER	DATE
AL (00) 0025	MAY 15
DRAWN BY	CHECKED BY
СМ	CRF
REVISION	NORTH

REVISION	DATE AND DESCRIPTION

COPYRIGHT OF FITZ ARCHITECTS LIMITED